# EIEXSEAL® & ESEEL®

# Hermetic Environmental Sealing Boots for Switches & Potentiometers







## **Table of Contents**

Why Hostile Switch Environments Need Protection
Typical Applications – Features & Benefits4
Cross References
N.S.N. Series to APM P/N & Military Specifications
Anatomy of a Hermetic Sealing Boot7
3 Performance Levels to Choose From7
Technical References
Ultra-Flex Boots for Switches/Breakers with Light Action
Lever Lock Toggle Switch Boot11
Toggle Switch Boots Specifications & Selection (Full & Half) 12
Armored Toggle Switch Boots (Full)13
EMI/RFI Shielded Toggle Switch Boots (Full)
Back-of-Panel Mounted Toggle Switch Boots
Metric Thread Boots for Toggle, Pushbutton & Rotary Devices14
Pushbutton Switch Boots (Full)15, 16
Armored Pushbutton Switch Boots (Full)16
EMI/RFI Shielded Pushbutton Boots (Full)16
Back-of-Panel Mounted Pushbutton Switch Boots
Indicator & Illuminated Pushbutton Switch Boots
2-Way Radio Handset Switch Boots17
Rotary-Shaft Seals for Switches & Potentiometers
EMI/RFI Shielded Rotary-Seals for Switches & Potentiometers18
Locking Rotary-Shaft Seals
Sealed Switches Bushing Sealing Washers*
Rocker Switch Boots
Economy Switch Boots
IQ Series Toggle Switch Boots22
Installation Instructions – Bushing Adaptors
Self-Sealing Hardware (Screws, Nuts, Bolts, Washers) Back Cover

\*Designed Specifically to Protect Mounting Hole Seal Integrity of Hermetically Sealed Switches



Matching Colors Available



Armored Versions



EMI/RFI Suppression Versions



Circuit Breaker Boots -See Catalog CB200

2

# HEXSEAL<sup>®</sup> & E-SEEL<sup>®</sup> SEALING BOOTS – LIFE SUPPORT SYSTEMS FOR SWITCHES

## Why hostile switch environment protection is needed

Unsealed switches are internally susceptible to damage and shorting from water, lubricants, dust, dirt, sand, salt spray, corrosive atmospheres, fungus and other damaging contaminants. Even factory sealed switch function is susceptible to ice and dust build-up. And, all switch panelmounting cutouts are vulnerable to contaminant seepage including spilled soft drinks, coffee, etc. APM's UL-recognized HEXSEAL<sup>®</sup> and E-SEEL<sup>®</sup> sealing boots provide complete and reliable, costeffective, long-term protection.



Toggle, Pushbutton, Rocker, Rotary Actuated Sealing Boots

#### How HEXSEAL<sup>®</sup> & E-SEEL<sup>®</sup> Boots protect


Working closely with switch, potentiometer and circuit breaker manufacturers and users for more than 60 years, APM has developed an extensive line of tough, pliant silicone rubber (other materials available for specific environments) panel seals that function harmoniously with the switch's manual and automatic operation and position status viewing. Our panel seals are UL 50 tested and Recognized. In this age of recalls and expensive field servicing, installing a HEXSEAL boot is the most effective and least expensive way to protect and guard against switch, circuit breaker and potentiometer failures.

#### NEMA Mounted Enclosure Example – Switch & Circuit Breaker Boots



Toggle style front-of-panel mounted switch boots

Pushbutton style front-of-panel mounted switch boot



- Heavy duty, armored, stainless steel, mushroom head boot
- Digital Panel Meter custom cover
  - Lever style back-of-panel mounted circuit breaker boots

Lever style front-of-panel mounted sealing boots

Lever style back-of-panel mounted circuit breaker boot

Rocker style front-of-panel mounted circuit breaker boots

#### **Color Matching**



All standard EMI/RFI boots feature a knitted Monel shield



www.apmhexseal.com

3



**REMOTE** HEXSEAL<sup>®</sup> boots protect switch, potentiometer & circuit breaker mechanisms from degradation due to harsh environments such as salt air/water, oils, dust and ice.



**EXTREME** HEXSEAL<sup>®</sup> boots will protect switches and keep them functioning to temperatures down to -94°F (-70°C).

## **Typical Applications**

- Marine instrument panels
- Military equipment and vehicles
- Food processing equipment
- Air conditioning systems
- Heat pumps
- Off-road construction equipment
- Machine tool controls
- Spas/hot tubs
- Commercial laundry equipment
- Construction elevator controls
- Waste treatment system controls
- Chemical plant process controls
- Paint spraying equipment
- Industrial machinery
- Medical electronic equipment
- Ground support equipment
- Electronic/electrical instrument control panels
- Emergency power equipment
- Outdoor compressor/pump controls
- Transport refrigeration systems
- Automotive diagnostic equipment
- Lighting control centers
- Commercial refrigeration systems
- Or any application requiring environmental protection for switches.

Learn how others apply HEXSEAL<sup>®</sup> Switch Boots – visit our website "Sealing Solutions" application notes.



**RUGGED** HEXSEAL<sup>®</sup> boots are used for controls protection in industrial, manufacturing and processing plants — hostile conditions which are dusty, dirty, greasy and corrosive.



**RELIABLE** Surgery rooms and food processing plants require frequent wash downs. Their switches benefit from HEXSEAL<sup>®</sup> IP66-68 Rated boots by maintaining dry, clean reliable performance.

## **Features & Benefits**

- **Designed and made in USA** ... to insure high, consistent quality with local full tech service backup.
- Exclusive UL-Recognized HEXSEAL<sup>®</sup> & E-SEEL<sup>®</sup> Boots ... facilitate easier "agency approval" of the equipment in which they are used. No other competitive seals in the world have these approvals.
- Third party inspection ... UL regularly inspects our facilities and products.
- Military Specifications ... most HEXSEAL<sup>®</sup> Boots are produced to meet MIL-DTL-5423 (see product pages specification charts).
- **Time Tested** ... since our original patents and for more than 60 years, millions of HEXSEAL<sup>®</sup> Boots reliably function in hostile conditions throughout the world.
- Transparent RUBRGLAS<sup>®</sup> (indicators) rugged silicone rubber material ... resists tearing and most hostile environmental contaminants. Retains tactile feel, will not discolor, yellow, crack or dry out due to UV/aging.

- Choose precise boot color for color matching ... to match panel and/or delineate function identification.
- DFARS compliant
- RoHS compliant ... per document 2002/95/EC
- Patented perimeter sealing rib ... seals the switch/circuit breaker panel-mounting cutout, preventing contaminant seepage.
- Toggle actuated boots feature secondary inner seal ... to protect against contaminant entry in the event the upper chamber portion is punctured. And, also protects against differential pressure. (See figure 4.)
- All toggle and pushbutton boots feature high-strength rubber-to-metal bond ... cross-linking adhesion assures rubber will not separate from the mounting nut.
- Pre-lubricated (optional) half-toggle and full-toggle boots ... assure easier installation on large diameter actuators.
- Custom design requirements welcome ... in addition to standard products described in this catalog, APM provides technical design assistance with fast, economical prototyping.

## **CROSS REFERENCES — UNSEALED SWITCHES**

(Partial list — consult factory for additional listings for these and other manufacturers)

#### **Toggle Switches**

APM Hexseal P/N*	Carlingswitch	E-Switch	Cutler Hammer	Gaynor	Siemens	Sensata	Honeywell	ITT (C&K)	APEM	Eaton
Boots					Toggle	Switches				
Your choice of Full-toggle boot: (15/32-32 Thread) N1030 IQ1030 C1131/27 C1131/28 or Half-toogle boot: (15/32-32 Thread) N1030B C1132/20	I & G Series with 52, 63, or 73 style toggle actuator F Series with 22, 62, 63, or 73 style toggle actuator H Series with 63 or 73 style toggle actuator C Series with 52 or 73 style toggle actuator 110/216 Series with 21, 22, 52, 63, / 73 style toggle actuator (Model Numbers: 110, 111, 112, 160, 216, 316, & 516) D Series DK/EK Series with 32, 72, or 73 style toggle actuator	100 Series W/T7 actuator 100 Series W/T8 actuator	8690K1/K2 73xxK Series through 76xxK Series 82xxK Series 83xxK Series	6600 Series 7000 Series 7100 Series 7200 Series 9000 Series 9100 Series 9200 Series	W31 Series	AP12 Series AP112 Series (Requires APM adt Bushing 2500/1/5, 15/32-32 to 3/8-32) B1/B2 Series (Snapak) (Requires APM boot with 1/2-32 threaded insert)	NT Series (Non-locking Ac- tuator)	7000 -T & T1 Series (15/32-32 Thread) 9000 -T & T1 Series (15/32-32 Thread)	ST2 Series	8510 - 8512 Series 8520 - 8522 Series 8526 - 8528 Series 8530 - 8532 Series 8533 - 8535 Series 8500 - 8502 Series 8570 - 8572 Series A3-200 Series A3-210 Series 8836 - 8838 Series 8843 - 8845 Series 8866 - 8869 Series

#### Locking Toggle Switches

APM Hexseal P/N*	Honeywell	Eaton
Boots	Locking To	oggle Switches
Locking Toggle Boots: (15/32-32 Thread) 1132/31 C1132/26	11TW1-2 Series 11TW1-3 Series 11TW1-8 Series 12TW1-2 Series 12TW1-3 Series 12TW1-8 Series 2LT1 Series	8536 - 8538 Series 8503 - 8505 Series 8573 - 8575 Series 8505A3-213 Series 8505A3-209 Series 8836 - 8838 Series 8843 - 8845 Series 8855 Series 8866 - 8869 Series

#### **Rocker Switches**

APM Hexseal P/N	Compatible with these Rocker Switch Manufacturers (Partial List)				
C1111/7	Consult Factory				
C1113/62	Eaton/Arrow Hart - 2600 Series				
C1113/63	Eaton/Arrow Hart - 2600 Series				
C1113/66	Carlingswitch #621				
C1113/70	Carlingswitch RSC Series				
C1113/71	Carlingswitch M Series Sensata R11 Eaton/Heinemann LC-1				
C1113/80	Siemens W-33 Carling LTI6				
C1113/75	Carlingswitch M Series Sensata R21 Eaton/Heinemann LC-2				
C1213/53	Oslo S Series				
C1213/60	Oslo S Series				

\*For metric sizes consult factory.

#### **Rotary Switches**

APM Hexseal P/N*	Grayhill	Honeywell-Clarostat
Rotary Shaft Seals	Rotary Switch Series	
N9042x1/8 1/4-28 thd.	STD. 1/8 (.125) shaft 50 std, 51 std, 56 std., 26, 51	
N9030x1/4 3/8-32 thd. (M5423/09-02)	1/4 (.250) shaft        19, 24, 50,51, 5000, 71B, 71MB, 71BF, 71MBF, 62A, 62V,        62D, 62F, 62R, 61A, 61B, 61C, 61S (.250 shaft), 61K, 61R,        61Z, 25, 25L, 71 (.250 shaft), 42, 43, 44, 54, 53, 57, 59	1/4 (.250) shaft H - CL Series 73, 308, 309, 380C3, 600EN
N9030x1/8 3/8-32 thd. (M5423/09-01)		1/8 (.125) shaft 388L, RA10L, RA20L, RV4L, RV6L, 308L, 309L
N9040x1/8 1/4-32 thd. (M5423/09-03)	<u>1/8 (.125) shaft</u> 71A, 71MA, 71AF, 71MAF, 71BT, 61M, 61S (.125 shaft), 71 (.125 shaft), 08, 09	1/8 (.125) shaft 388N, 389N, 392, 308N, 309L, RA10N, RA20N, RV4N, RV6N
N9063x1/4 1/2-32 thd. (M5423/09-06)	<u>1/4 (.250) shaft</u> 63K, 63R	

#### **Pushbutton Switches**

APM Hexseal P/N* Eaton		Carling	Gaynor	Siemens	NKK			
Pushbutton Boots			Pushbutton Switch Series					
Pushbutton boots: (15/32-32 Thread or 7/16-28 Thread) NC3030, C1231/42	7835 K 12A, 7836 K 11B 8411/K7/K8/K12, 8418/K2/K12 8432, 8433, 7193/K101 8943/K28/K29, 8980/K202 7228K2, 7227K2, 7229K2		16-3P, 170/172 110/316P, 641	6611, 6612 6616, 6617 7000, 7100	W58 - 4 W58 - 1	MB2000 SB 265 SCB - 2A		
	Eaton	Carling	Siemens	Honeywell	APEM	C&K		
Pushbutton boots: (15/32-32 Thread or 7/16-28 Thread) N3030 C1231/41	8440 8411 K5/K13 8418 K1/K11 8448 K1/K2 8943 K28/K29	"P" P26 P27	W58 - 4 W58 - 1 W58 Series (15/32-32 Thread or 7/16-28 Thread)	2PB Series (15/32-32 Thread)	300 Series (With T1 option)	8500M 8500S 8500T		

**NOTE:** 7/16-28 thread needs to be requested where required for proper fit. M12 thread needs to be requested where required for proper fit as well.

RoHS Compliant

# **CROSS REFERENCES – UNSEALED SWITCHES**

**Toggle Switches** 

(Partial list — consult factory for additional listings for these and other manufacturers)

(Continued)

APM Hexseal P/N*	Eaton	Carling	Gaynor	Siemens	NKK	Honeywell	APEM	ITT (C&K)
PUSHBUTTON BOOTS			Pu	shbutton Switch S	Series			
Pushbutton boots: (15/32-32 Thread or 7/16-28 Thread) NC3030 C1231/42	7835 K 12A, 7836 K 11B, 8411/K7/K8/K12, 8418/K2/K12, 8432, 8433, 7193/K101, 8943/K28/K29, 8980/K202, 7228K2, 7227K2, 7229K2	16-3P 170/172 110/316P 641	6611, 6612, 6616, 6617, 7000, 7100	W58 - 4 W58 - 1	MB2000 SB 265 SCB - 2A			
Pushbutton boots: (15/32-32 Thread or 7/16-28 Thread) N3030 C1231/41	8440 8411 K5/K13 8418 K1/K11 8448 K1/K2 8943 K28/K29	"P" P26 P27		W58 - 4, W58 - 1 W58 Series (15/32-32 Thread or 7/16-28 Thread)		2PB Series (15/32-32 Thread)	300 Series (With T1 option)	8500M 8500S 8500T

\*For metric sizes consult factory.

## SEALED SWITCHES

#### Panel Bushing Washer

APM Hexseal P/N	APEM	Honeywell	Eaton	ITT (C&K)
SEALING WASHERS		Sealed Toggle Sv	vitches	
Compatible Switch Bushing 15/32-32 60064 Diameter .677" Thickness .120" 60225 Diameter .665" Thickness .110"	ST1-1KM4 & M5 Series ST1-2KM4 & M5 Series ST1-3KM4 & M5 Series ST1-4KM4 & M5 Series ST2-1KM4 & M5 Series ST2-2KM4 & M5 Series ST2-3KM4 & M5 Series ST2-4KM4 & M5 Series ST2-6KM4 & M5 Series ST2-7KM4 & M5 Series ST2-8KM4 & M5 Series	11TW1-2 Series 11TW1-3 Series 11TW1-8 Series (With Suffex D, F, G) 12TW1-2 Series 12TW1-3 Series 12TW1-8 Series (With Suffex D, F, G) 11ST Series 1TL1 Series 2TL1 Series 4TL1 Series	8510 - 8512 Series 8520 - 8522 Series 8526 - 8528 Series 8566 - 85 68 Series 8530 - 85 32 Series 8533 - 8535 Series 8500 - 8502 Series 8503 - 8505 Series 8570 - 8572 Series 8573 - 8575 Sereis A3-209 Series A3-210 Series 8836 - 8838 Series 8843 - 8845 Series 8846 - 8869	7000 Series T and T1 Miniature Toggle Switches

#### Cross Reference N.S.N. Series to APM Part Numbers

Series	Item Description
5305-	Self-Sealing Fasteners – Screws
5306-	Self-Sealing Fasteners – Bolts
5309-	Self-Sealing Fasteners – Bolts
5310-	Switch Sealing Boots
5320-	Self-Sealing Fasteners – Rivets
5325-	Switch Sealing Boots
5330-	Switch Sealing Boots
5340-	Circuit Breaker Boots
5925-	Circuit Breaker Boots
5930-	Switch Sealing Boots
5975-	Switch Sealing Boots
5999-	EMI/RFI Suppression Switch Sealing Boots
6210-	Incandescent Lamp Filters
6220-	Incandescent Lamp Filters

## Meets Military Specifications\*\*

Government Designation	APM Part Number	Government Designation	APM Part Number
M5423/01-01	N-1030	M5423/09-07	N9030 1/8 RF1
M5423/01-02	IN1030RFI	M5423/09-08	N9030 1/4 RF1
M5423/02-01	N-1030B	M5423/09-09	N9040 1/8 RF1
M5423/03-01	2030-B	M5423/09-10	N9060 1/4 RF1
M5423/04-01	N-5030	M5423/09-11	N9065 x 3/8 RF1
M5423/05-01	N-5030L	M5423/09-12	N9063 1/4 RF1
M5423/05-02	N-5030R	M5423/09-14	N9033 1/4 RF1
M5423/06-01	3070	M5423/10-01	N-5040G
M5423/06-02	3075	M5423/10-02	N-5040R
M5423/06-03	3073	M5423/10-03	N-5040
M5423/06-04	3077	M5423/11-01	N-5032B
M5423/07-01	N-3030	M5423/12-A9	1112/7
M5423/07-02	NC-3030	M5423/13-01	HE1076
M5423/07-03	NH-3030	M5423/13-02	HE1077
M5423/07-04	N-3040	M5423/13-03	HE1075/3
M5423/07-05	NH-3030S	M5423/14-01	HE1040
M5423/07-06	N-3030RFI	M5423/14-02	HE1035
M5423/07-07	NC-3030RFI	M5423/14-03	HE1070
M5423/07-08	NH-3030RFI	M5423/14-04	HE1080
M5423/07-09	N-3040RFI	M5423/14-05	HE1015
M5423/07-10	NH-3030SRFI	M5423/14-06	HE1020
M5423/07-11	N-3030-2513	M5423/14-07	HE1050
M5423/07-12	NC-3030-2513	M5423/14-08	1113/26
M5423/09-01	N-9030-1/8	M5423/15-01	1211/13
M5423/09-02	N-9030-1/4	M5423/15-02	1211/14
M5423/09-03	N-9040-1/8	M5423/15-03	1211/31
M5423/09-04	N-9060-1/4	M5423/16-01	60225
M5423/09-05	N-9065-3/8	M5423/16-01	60064
M5423/09-06	N-9063-1/4		

\*\*APM's policy is to manufacture our HEXSEAL® sealing boots as defined by the requirements of MIL-Spec MIL-DTL-5423 which we regard as the standard for the switch, circuit breaker and potentiometer industry. These requirements were formulated based on our original patent.

DFARS material is standard on all boots.

Cage Code: 97539

## www.apmhexseal.com



RoHS

Compliant

# **Anatomy of a Hermetic Sealing Boot**

The cut-a-way of the boot shown contains an integral secondary seal (Fig. 1) that provides additional protection against differential pressure (inside equipment vs atmospheric) that compresses/seals the toggle-actuator. The secondary chamber also creates a second-barrier should the top half be breached or compromised in any way. All HEXSEALS and E-SEELS also feature our patented flange sealing rib to prevent leakage from seeping past the mounting hole.

Two mounting methods are offered. Our standard bonded nickel-plated brass mounting-nut which replaces the switches original exterior mounting-nut (which is discarded) and an optional method that uses a bonded aluminum IQ Concentro-Nut<sup>™</sup> (Fig. 2) that fits over the original switch exterior mounting nut. The Concentro-Nut option is ideal for maintenance servicing applications where minimum switch disturbance is desirable.

The switch mounting holes on hermetically sealed switches also need environmental panel protection from possible contaminant seepage, i.e., moisture, dust, spilled coke and coffee, etc. For this reason, APM has developed a bonded silicone rubber-stainless steel switch bushing seal (Fig. 3). This special seal, specifically designed for hermetically sealed switches, is superior to ordinary O-rings or washers and meets the stringent requirements of MIL-DTL-5423/16-01, MS 25196, and is a UL recognized component.

## **Protects an Unsealed Switch**

Fig. 1

Single-piece design for toggle, pushbutton, rocker or rotary styles, in any color

High tear-strength silicone rubber with actuation-compatible tactility

Nautilus<sup>®</sup> design protective chamber with secondary inner seal

Molded-in mounting nut cross-linked to silicone sheath exterior

Patented perimeter sealing rib seals mounting hole and protects behindpanel components. No O-ring required.

Mounting hole



#### Sealed switches require panel cut-out protection ...

Bushing seal for protection of hermetically sealed switches



# **3 Performance Levels to Choose From**

## **SNAP-SEALS**<sup>®</sup>

## GOOD

Commercial Grade

- Neoprene rubberTwo-piece design
- -65°F to +300°F (-53°C to +148°C)
- temperature rangeSuitable for some commercial and
- consumer applications including lowcost appliances and tools

## E-SEELS

#### **BETTER** • Industrial Grade •

- UL-recognized component for US & Canada
- High tear-strength silicone rubber (other materials available)
- Single-piece construction
- -80°F to +400°F (-62°C to +204°C) temperature range
- Suitable for industrial and commercial applications

## **HEXSEALS**<sup>®</sup>

#### BEST • Military Grade •

- High tear-strength silicone rubber per A-A-59588, Class 3B (other materials available)
- Single-piece design
- -94°F to +400°F (-70°C to +204°C) temperature range
- Suitable for military and industrial applications
- UL-recognized component for US & Canada

## **Technical References**

SURVIVING HOSTILE CONTROL SYSTEM ENVIRONMENTS

There is an IP-rated UL-recognized environmental sealing boot expressly designed for selected control components (e.g., switches, circuit breakers, potentiometers, panel meters) that mates with and will provide a number of benefits consistent with design considerations that comply with MIL-DTL-5423 specifications. Originally designed for U.S. military naval applications - rugged handling (with and without gloves), corrosive atmospheres, lubricant contact, frequent wash-downs — these sealing boots have repeatedly proven their battle-tested worthiness. By supporting all the major manufacturers of switches, potentiometers, and circuit breakers, the same protection and reliability are available for a wide spectrum of commercial and industrial switches through the APM HEXSEAL® and E-SEEL® sealing boot system. The following reference data and cross reference charts should be helpful in making your selection, however please do not hesitate to contact our sales support department for assistance.

#### **Enclosure Ratings**

To cost-effectively satisfy this application diversity, manufacturers of electrical/electronic equipment enclosures offer a range of products which provide varying degrees of environmental protection. In the interest of "standardizing" an electrical enclosure's performance, standards-making organizations such as NEMA, UL, CSA, and IEC have established various standards (Table 1).

Use of NEMA ratings does not require independent testing. Compliance is left to the manufacturer. On the other hand, UL conducts an independent evaluation of the submitted product. Tests are performed either at UL's laboratories or witnessed by UL engineers at the manufacturer's location. In addition, UL requires follow-up inspections (which may include testing) to assure adherence to prescribed materials and manufacturing procedures.

These ratings provide a quantitative measure of an enclosure's ability to operate in the environment in which it will be used. Each rating defines the degree of protection against rain, snow, sleet, wind-blown dust, hosedown, corrosive agents, and occasional submersion.

While the detailed wording of ratings from standard to standard varies, each is based on similar application descriptions and performance expectations (Table 2). For example, an enclosure meeting UL Standard 50, Type 6 ratings (and similarly NEMA Standard No. 250, Type 6) is designed for indoor and outdoor use. It provides the degree of protection against hosedown, icing, dust, and the entry of water during temporary submersion at the limited depth required for this rating.

#### Table 1. Selected Electrical Enclosure Standards

- National Electrical Manufacturers Association NEMA Standards Publication No. 250, "Enclosures for Electrical Equipment"
- National Electrical Manufacturers Association NEMA Standards Publication No. ICS6, "Enclosures for Industrial Controls and Systems"
- Underwriters Laboratories Inc. UL 50, "Standard for Safety, Enclosures for Electrical Equipment"
- Underwriters Laboratories Inc. UL 508, "Standard for Safety, Industrial Control Equipment"
- Canadian Standards Association CSA Standard C22.2 No. 94 "Industrial Control Equipment for Use in Ordinary (Non-Hazardous) Locations"
- International Electrotechnical Commission, IEC 60529 (Ed. 2.1 b:2001) "Degree of Protection Provided by Enclosures (IP code)"

#### Table 2. NEMA Enclosure Types

#### Type Intended Use and Description for Electrical Equipment

- ......Indoor use primarily to provide a degree of protection against limited amounts of falling dirt.
  .....Indoor use primarily to provide a degree of protection against limited amounts of falling water and dirt.
- 3 ......Outdoor use primarily to provide a degree of protection against rain, sleet, windblown dust and damage from external ice formation.
- 3R......Outdoor use primarily to provide a degree of protection against rain, sleet, and damage from external ice formation.
- 3S......Outdoor use primarily to provide a degree of protection against rain, sleet, windblown dust and to provide for operation of external mechanisms when ice laden.
- 4.....Indoor or outdoor use primarily to provide a degree of protection against windblown dust and rain, splashing water, hose-directed water and damage from external ice formation.
- 4X......Indoor or outdoor use primarily to provide a degree of protection against corrosion, windblown dust and rain, splashing water, hose-directed water and damage from external ice formation.
- 5.....Indoor use primarily to provide a degree of protection against settling airborne dust, falling dirt, and dripping noncorrosive liquids.
- 6......Indoor or outdoor use primarily to provide a degree of protection against hose-directed water, and the entry of water during occasional temporary submersion at a limited depth and damage from external ice formation.
- 6P......Indoor or outdoor use primarily to provide a degree of protection against hose-directed water, the entry of water during prolonged submersion at a limited depth and damage from external ice formation.
- 12
- 12K.....Indoor use primarily to provide a degree of protection against circulating dust, falling dirt, and dripping noncorrosive liquids.
- 13......Indoor use primarily to provide a degree of protection against dust, spraying of water, oil, and noncorrosive coolant.

UL/NEMA Rating	Nearest Equivalent IP Code			
1	IP 20			
2	IP 22			
3 & 3S	IP 55			
3R	IP 24			
4 & 4X	IP 66			
5	IP 53			
6	IP 67			
6P	IP 68			
12, 12K & 13	IP 54			
IEC has no equivalents to UL/NEMA enclosure types 7, 8, 9, 10, or 11				

IEC enclosure protection requirements are defined in IEC 60529, Degree of Protection Provided by Enclosures (IP Code). This standard defines protection against hazardous contact by personnel and by entry of solids and liquids. Requirements for protection against corrosion and other in-use conditions are covered by the IEC standard for the overall product or by requirement specified by the user.

Within this context, Hexseals<sup>®</sup> and E-Seels<sup>®</sup> would have the following Maximum IP Rating:

Hexseals® and E-Seels® for:	UL Recognized Ratings (to Std UL 50)*	IP Rating*
Toggle Boots	Types 1, 2, 3, 4, 4X 5, 6, 6P, 12, 12K, 13	IP 66 / IP 68
Pushbutton Boots	Types 1, 2, 3, 4, 4X 5, 6, 6P, 12, 12K, 13	IP 66 / IP 68
Rocker Switch Boots	Types 1, 2, 3R, 5, 12, 12K, 13	IP 55

A dual IP code rating indicates protection against both water jets and water submersion. Rating a product for water immersion ("7" or "8" second digit) does NOT guarantee compliance against water jets from equipment hose down or equal in-use conditions.

\*These ratings are based on standardized tests. APM recommends that the user review the actual installation for product suitability. APM welcomes the opportunity to work with the user to assist in finding the most cost-effective sealing solution.

	I	P COD	E				
T	IEC 60529 Degrees of Access ) Hazardous Parts, Haracteristic Numeral		AG	IEC 60529 Grees of Protection Ainst water ingress, O characteristic numerai			
First	Characteristic Numeral: With Respect to		Seco	nd Characteristic Numeral: With Respect to the			
IP	Solid Foreign Objects		IP	Harmful Ingress of Water			
0	Non-protected		0	Non-protected			
1	Protected against solid foreign objects ≥ 50 mm		1	Protected against vertically falling water drops			
2	diameter Protected against solid foreign objects ≥ 12.5 mm		2	Protected against vertically falling water drops when enclosure tilted up to 15°			
3	diameter Protected against solid		3	Protected against spraying water			
	foreign objects ≥ 2.5 mm diameter		4	Protected against splashing water			
4	Protected against solid		5	Protected against water jets			
	foreign objects ≥ 1.0 mm diameter		6	Protected against powerful water jets			
5	Dust-protected (Dust shall not penetrate in quantity to interfere with satisfactory operation of the apparatus		7	Protected against the effects of temporary immersion in water			
6	or to impair safety) Dust-tight (No ingress of		8	Protected against the effects of continuous immersion in water			





#### FEATURES AND BENEFITS

- 1. Avoid unintentionally tripping a sensitive switch into the on/off position
- 2. Ultra Flex Designed to provide very little or no resistance to the actuator
- 3. UL Recognized for use in the USA & Canada
- 4. Type 4X/6P (IEC IP66/IP68) sealing capabilities

#### **CROSS REFERENCE**

Switch P/N	APM Hexseal P/N's
CBI - "B"/ "D" Frame	1121/60 (1/2 22 thd)
Airpax - "Snapak" Frame	1131/60 (1/2-32 thd) 1132/60(15/32-32 thd)
Carling – "M" Frame	1132/60 M12 (M12-1 thd)





#### 1131/60 & 1132/60 Inverted Bellows Toggle Switch Boot Patented, Full and Half Toggle Environmental Sealing Boots

To avoid unintentionally tripping a sensitive breaker/switch into the on/off position, we recommend attaching the APM HEXSEAL® 1131/60 or 1132/60(half boot) inverted bellows toggle switch boot. There are an increasing number of breakers/switches that, when covered with a conventional environmental sealing switch cover, can move the device handle into the center position due to the mere physics of being covered by the wrong type boot. Often, APM uses low durometer rubber to guard against this tendency. However, there are an increasing number of breaker/switches where this strategy alone is not sufficient, and our "Ultra Flex Series" with a patented bellows design incorporated therein is very able to combat this problem. The 1131/60 should be used with CBI "B"/"DD" frame, Airpax "Snapak" frame, and Carling "M" frame all with an extremely light spring load on the baton style actuator handle. Miniature toggle switches that have an extremely light actuation force should use the 1132/60. These are used extensively by the military, marine, industrial, construction and commercial industries around the world.

# The Ultra Flex is designed to provide very little or no resistance to the actuator that would cause the breaker to trip.

It still provides a UL Recognized sealing performance that meets the Type 4X/6P (IEC IP67/IP68) sealing standards.

#### APM HEXSEAL patented the original circuit breaker environmental sealing breaker cover and associated electromechanical switch sealing boots 65 years ago and continues to do so today.

APM's mission is to provide complete sealing solutions resulting in total customer satisfaction. The world continues to evolve technologically, and APM continues to resolve sealing problems for industry and the military.

	SPECIFIC	ICATIONS
	Material: HEXSEALS: Silicone rubber conforms to A-A-59588 Class III,	Notes:
	GR 25 (unless otherwise specified)	1. 1131/60 and 1132/60 standard colors: Gray or Black unless
	Mounting Nut: Brass nickel plated	otherwise specified.
	Temperature Range: -94° F to +400° F (-70° C to +204° C)	2. New sizes and types of toggle boots being added regularly.
	Pressure Range: Exceeds 15 psi internal and 1,500 psi external	Please request other types and styles as required.
	Resistant to: Salt spray, sunlight, ozone, weather, fungus, and most	
	acids and lubricating oils.	
	Shelf Life: Excess of 25 years	Agency Recognition: UL and ULC Recognized to UL Std. 50.
	Operation Life: 50,000 actuations minimum	
*,	APM's policy is to manufacture our HEXSEAL® sealing boots as defined by the requ	quirements to MIL-DTL-5423 which we regard as the standard for the switch, circui
b	reaker and potentiometer industry. These requirements were formulated based of	on our original patent.



10



## APM Hexseal toggle boot for those heavy duty lever lock switches.



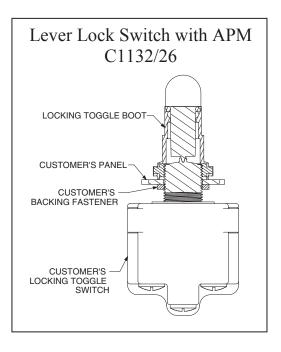
The lever lock toggle is well-suited for many military, aerospace, marine, industrial, and other demanding applications where reliability is essential and unintentionally switching/actuation needs to be avoided. The APM sealing boot C1132/26 will provide that additional layer of protection where the panels are subjected to extreme environments with dust, splashing or hose-directed water. The C1132/26 will also protect the Toggle mechanism from dirt and corrosion.

As always APM toggle boots are molded from a high tear-strength silicone rubber (other materials available for specific environments) molded to a built-in mounting nut. Each encloses the base of the protruding switch bushing and forms a watertight and dust-tight seal to the front panel surface with a molded in sealing rib.

Features and Benefits:

- Protection against environmental assaults
- 15/32-32 NS-2B thread (metric thread available)
- UL Recognized to meet US and Canadian standards
- NEMA 4, 4X & IP66/68 enclosure protection

SPECIFICATIONS Material: Silicone rubber conforms to STM D 1418 Class III, GR60 (unless otherwise specified). Mounting Nut: Brass, Nickel Plated (unless otherwise specified). Temperature Range: -80° F to +400 ° F (-62° C to +204 ° C). Pressure Range: Exceeds 15 psi internal and 1500 psi external. Operational Life: 50,000 actuations (minimum). Shelf Life: Excess of 25 years. Resistant to: Salt spray, sunlight, ozone, weather, fungus,and most acids and lubricating oils. Agency Recognition: UL & ULC Recognized to UL Std. 50



For literature/samples contact:



44 Honeck Street, Englewood, NJ 07631 Tel: 201-569-5700 • Toll Free: (800)498-9034 • Fax: 201-569-4106 www.apmhexseal.com • Email: info@apmhexseal.com

## **Toggle Switch Boots**

HEXSEAL® and E-SEEL® toggle switch boots are molded from a high tear-strength silicone rubber (other materials available for specific environments) bonded to a built-in mounting nut. Each encloses the base of the protruding switch bushing and forms a watertight and dust-tight seal against the front panel surface.

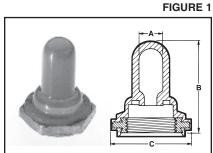
#### SPECIFICATIONS

MaterialHEXSEALS: Silicone rubber conforms to A-A-59588, Class 3B, GR 50 (unless otherwise specified). E-SEELS: Silicone rubber polymer type ASTM D 1418
Mounting NutHEXSEALS: Brass, nickel-plated E-SEELS: Brass, black-oxide
Temperature RangeHEXSEALS: -94°F to +400°F (-70°C to +204°C) E-SEELS: -80°F to +400°F (-62°C to +204°C)
Enclosure ProtectionNEMA/UL/ULC Types 1, 2, 3, 3S, 3R, 4, 4X, 6P, 12, 13; IEC IP66/IP68
Pressure RangeExceeds 15 psi internal and 1500 psi external (N5032B: 10 psi)
Operational Life 100,000 actuations (minimum)
Shelf LifeExcess of 25 years
Resistant toSalt spray, sunlight, ozone, weather, fungus, and most acids and lubricating oils
Military Specs*Most HEXSEALS meet MIL-DTL-5423. (See listing on page 6)
Agency RecognitionUL & ULC Recognized Component to UL Std. 50
InstallationPlease see installation instructions on page 19

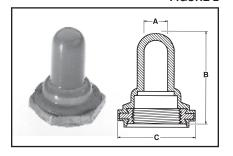
\*APM's policy is to manufacture our HEXSEAL® sealing boots as defined by the requirements of MIL-Spec MIL-DTL-5423 which we regard as the standard for the switch, circuit breaker and potentiometer industry. These requirements were formulated based on our original patent.

#### **HOW TO ORDER**

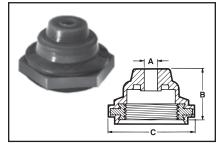
Specify APM boot part number and, if necessary, the appropriate bushing adaptor part number (please see page 19).

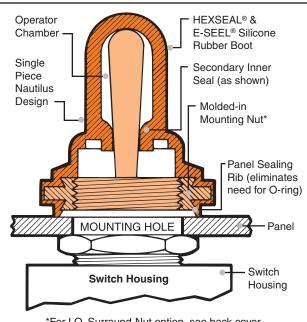






#### **FIGURE 3**





\*For I.Q. Surround-Nut option, see back cover. For metric sizes, see page 20.

Full-Toggle Boot with Integral Secondary Inner Seal – IP66/68 Rated Figure 1

Size Al	Foggle Height Above Jushing		A roat I.D.	E Hei	3 ght	Flat N		Military Part Number	APM Boot Part Number	Color*	HEXSEAL	E-SEEL
	(in.)	in.	mm						Ξ	ш		
<sup>1</sup> /4-40NS-2B .	.31	.104	2.64	.422	10.72	.375	9.58	M5423/04-01	N-5030	Gray	•	
<sup>1</sup> /4-40NS-2B .	.37	.062	1.53	.500	12.70	.375	9.52	M5423/05-01	N-5030L†	Gray	•	
<sup>1</sup> /4-40NS-2B .	.28	.062	1.58	.390	9.91	.375	9.52	M5423/05-02	N-5030R	Gray	•	
<sup>1</sup> /4-40NS-2B .	.50	.062	1.58	.594	15.08	.375	9.52	—	N-5030S	Gray	•	
<sup>15</sup> /32-32NS-2B .	.66	.219	5.55	.844	21.44	.625	15.88	M5423/01-01	N-1030	Gray	•	
<sup>1</sup> /2-32NS-2B .	.66	.219	5.55	.844	21.44	.625	15.88	_	N-1030 <sup>1</sup> /2-32	Gray	•	
<sup>15</sup> /32-32NS-2B .	.71	.219	5.55	.937	23.81	.625	15.88	—	C1131/27	Black		•

Full-Toggle Boots (with constant I.D.) – IP66/68 Rated

RoHS

Compliant

Figure 2

Thread Size	Max. Toggle Height Above Bushing	Th or	A roat I.D.	Hei	B C Flat mm in. mm 14.30 .352 9.00		Military Part Number	APM Boot Part Number	Color*	HEXSEAL	-SEEL	
	(in.)	in.	mm	in.							Ξ	ш
M6 x 0.75	.37	.116	2.95	.562	14.30	.352	9.00	_	1131/25	Black	•	
<sup>15</sup> /32-32NS-2B	.437	.210	5.35	.625	15.88	.625	15.88	—	1131/33	Gray	•	
M12 x 1	.668	.234	5.95	.859	21.83	.625	15.88	_	1131/40	Black	•	
<sup>15</sup> /32-32NS-2B	.66	.219	5.55	.844	21.44	.625	15.88	—	IN-1030	Gray	•	
<sup>15</sup> /32-32NS-2B	.66	.256	6.50	.844	21.44	.625	15.88	_	1131/31	Gray	•	
<sup>15</sup> /32-32NS-2B	.90	.219	5.55	1.093	27.77	.625	15.88	_	1131/26	Gray	•	
<sup>15</sup> /32-32NS-2B	1.08	.390	9.92	1.328	33.37	.625	15.88	_	N-1002	Gray	•	
<sup>15</sup> /32-32NS-2B	.925	.300	7.62	1.110	28.19	.625	15.88	_	50154	Gray	•	
<sup>1</sup> /2-32NS-2B	.66	.219	5.55	.844	21.44	.625	15.88	_	IN-1030 <sup>1</sup> /2-32	Gray	•	
1/2-32NS-2B	.66	.256	6.50	.844	21.44	.625	15.88	_	1131/32	Black	•	
5/8-32UNS-2B	.78	.187	4.76	.844	21.44	.750	19.05	_	1131/23	Gray	•	
15/32-32NS-2B	.71	.219	5.55	.937	23.80	.625	15.88		C1131/28	Black		•

\*Other colors available. Please consult factory.

#### Half-Toggle Boots (toggle actuator protrudes) – IP66/68 Rated

Figure 3

Thread Size	Toggle Diameter Accom- modated	Thi	A roat I.D.	E Hei		( Fl	C at	Military Part Number	APM Boot Part Number	Color*	HEXSEAL	E-SEEL
	(in.)	in.	mm in. mm in. mm			Number		Ŧ	ш			
1/4-40NS-2B	.062188	.047	1.19	.250	6.35	.375	9.53	M5423/11-01	N-5032B††	Gray	•	
<sup>15</sup> /32-32NS-2B	.115240	.109	2.77	.437	11.10	.625	15.88	M5423/02-01	N-1030B	Gray	•	
<sup>1</sup> /2-32NS-2B	.115240	.109	2.77	.437	11.10	.625	15.88	_	N-1030B <sup>1</sup> /2-32	Gray	•	
<sup>15</sup> /32-32NS-2B	2-32NS-2B .115240 .109 2.77 .437 11.10 .625 15.8		15.88	_	C1132/20	Black		•				

\*Other colors available. Please consult factory

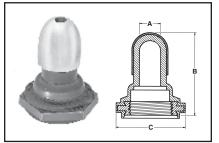
DIMENSIONS FOR REFERENCE ONLY. Current dimensional drawings can be viewed on our website and CAD drawings can also be downloaded.



## Metric Boots On Page 14

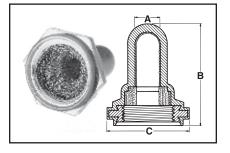
FIGURE 4

#### 4 Armored Full Toggle Boots – IP66/68 Rated



Max. Toggle Height APM Α Throat Military в С Boot HEXSEA Thread E-SEEL Flat Size Above or I.D. Height Part Part Color Bushing Number Number in. in. mm in. mm (in.) mm 15/32-32NS-2B 5.55 21.44 N-1030A • .66 .219 .875 .625 15.88 Gray Nickel plated brass cap bonded to boot.

#### FIGURE 5



EMI/RFI Sh	nielded	Full	Togg	le Bo	ots –	IP66	/68 R	ated		F	iguı	re 5
Thread Size			A Throat or I.D.		B Height		) at	Military Part Number	APM Boot Part Number	Color*	HEXSEAL	E-SEEL
	(in.)	in.	mm	in.	mm	in.	mm					
<sup>1</sup> /4-40NS-2B	.36	.062	1.58	.500	12.70	.375	9.52	_	N-5030L RFI	Gray	•	
<sup>15</sup> /32-32NS-2B	.66	.219	5.55	.844	21.44	.625	15.88	M5423/01-02	IN-1030 RFI	Gray	•	
<sup>1</sup> /2-32NS-2B	.66	.219	5.55	.844	21.44	.625	15.88	_	IN-1030 RFI 1/2-32	Gray	•	
<sup>1</sup> /4-40NS-2B	.28	.062	1.58	.390	9.90	.375	9.52	_	N-5030R RFI	Gray	•	
<sup>1</sup> /4-40NS-2B	.50	.062	1.58	.594	15.08	.375	9.52	_	N-5030S RFI	Gray	•	

\*Other colors available. Please consult factory.

60064

All standard EMI/RFI boots feature a knitted Monel shield. RFI/EMI shielded boots have an operational life of 15,000 actuations (minimum)

FIGURE 5a

#### Sealed Switch Panel Cut-Out Sealing Bushing – IP66/68 Rated

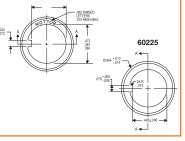
Figure 5a

Figure 6

Figure 7

Figure 4



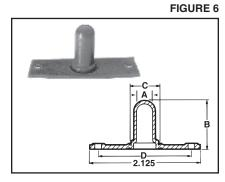


#### APN Part Conforms to\* Colo Thicknes Bushing Numb Meets MIL-B-5423/16-01, 60064 0.677" 0.120" 15/32-32 Gray MS25196, UL & ULC 0.660" 60225 0.105" **Recognized Component**

\*APM's policy is to manufacture our HEXSEAL® sealing boots as defined by the requirements of MIL-Spec MIL-DTL-5423 which we regard as the standard for the switch, circuit breaker and potentiometer industry. These requirements were formulated based on our original patent.

SEE PAGE 16 FOR FULL DETAILS

## **Back-of-Panel Mounted Toggle Switch Boots**



#### Full Toggle Boot

	- 33		-										3	
Th	A B Height		Dist Betv	D tance ween Holes		C Clearance Boot Hole Diameter		Military Part Number	APM Boot Part Number	Color*	HEXSEAL	SEEL		
inch	mm	inch	mm	inch	mm	inch	mm	inch	mm				I	й
.315	7.91	.938	23.82	1.813	46.04	.750	19.05	.510	12.95	—	2030	Gray	•	
*Other co	olors avail	able. Ple	ase consi	ult factory	<i>.</i>									

#### Half Toggle Boot (Toggle Actuator Protrudes)

Th	In mm inch mm inch mm inch		Wic	ith	Clear	Hole	Military Part Number	APM Boot Part Number	Color*	HEXSEAL	E-SEEL			
inch	mm	inch	mm	inch	mm	inch	mm	inch	mm				Ŧ	ш
.093	2.38	.500	12.70	1.813	46.04	.750	19.05	.510	12.95	M5423/03-01	2030B	Gray	•	
*Other co	Other colors available. Please consult factory.									-				



DIMENSIONS FOR REFERENCE ONLY.

Current dimensional drawings can be viewed on our website and CAD drawings can also be downloaded



. Δ

 **FIGURE 7** 

B

### Metric Boots On Page 14

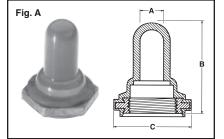
#### **METRIC Sizes for Toggle, Pushbutton and Rotary** Switches and Circuit Breakers Operator Chamber

RoHS

DFARS Compliant

- Protects against salt water, oil and grease, dust and dirt, fungus, snow, ice, sunlight, cleaning solvents, acids, washdowns and more!
- Up to IP68/NEMA6P enclosure protection/UL Recognized
- · All models fully RoHS (Restriction of Hazardous Substances) compliant
- Rugged silicone rubber standard (ASTM D 1418) available in custom colors. Other materials (Buna-N, Viton A, FluoroSilicone, etc.) available - please enquire.
- -80F (-62C) to +400F (204C) minimum usable temperature range
- · Withstands up to 1500psi (103 bar) external pressure
- Fully RoHS & REACH compliant
- · Made in the USA by APM Hexseal with over 60 years of experience in sealing solutions

#### **TOGGLE SWITCH BOOTS**



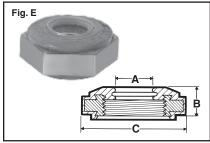
IP66/IP68/NEMA 6P Enclosure Protection

# Fig. B

## Fig. C Fig. D 0 Aluminum

IP66/IP68/NEMA 6P Enclosure Protection

#### **ROTARY SHAFT SEALS**



**Full Toggle Switch Boots** 

Half Toggle Switch Boots

mm

1.1

2.36

Thread

Size<sup>1</sup>

M5 X 0.5

M12 X 1

PUSHBUTTON SWITCHES & CIRCUIT BREAKERS/PROTECTORS

Throat Size

("A")

in.

0.42

0.093

(covers all external portions of switch & seals switch mounting hole)

Thread	Throat S	ize² ("A")	Max Togg	le Height <sup>3</sup>	Max Boot H	leight ("B")	Flat	("C")	Color	APM Cat. No.	-SEEL
Size <sup>1</sup>	mm	in.	mm	in.	mm	in.	mm	in.	00101	AFM Gal. NO.	E-S
M6 X 0.75	2.9	0.116	10.8	0.43	14.3	0.562	9.0	0.352	Black	1131/25	•
M12 X 0.75	5.3	0.21	16.2	0.64	21.6	0.85	15.8	0.625	Black	C1131/41	•
M12 X 0.75	5.5	0.219	22.8	0.90	27.7	1.1	15.8	0.625	Black	1131/26-M1275	•
M12 X 1	6.5	0.256	16.7	0.66	21.4	0.844	15.8	0.625	Black	1131/31-M12	•
M12 X 1	5.9	0.234	16.9	0.66	21.8	0.859	15.8	0.625	Black	1131/40	•
M12 X 1	5.5	0.219	22.8	0.90	27.7	1.1	15.8	0.625	Black	1131/26-M1210	•

Max Boot Height

("B")

in.

0.225/0.25

0.437

mm

5.7

11.1

Common switch mounting threads shown; for other threads, use either a threaded bushing adaptor or enquire for other sizes

Common switch mounting threads shown; for other threads, use either a threaded bushing adaptor or enquire for other sizes.

(Seals switch mounting stem & hole; toggle actuator protrudes)

in.

0.062-0.18

**Toggle Diameter** 

Accomodated

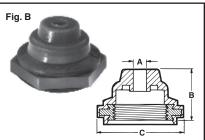
2.92-6.09 0.115-0.24

mm

1.57-4.57

Throat size is the maximum diameter of the switch toggle/handle (Dimension "A").

<sup>3</sup> Max toggle height is the maximum distance from the end of the switch mounting stem to the end of the switch toggle



#### IP66/IP68/NEMA 6P Enclosure Protection

#### Half Toggle Switch Boots

#### (Seals switch mounting stem & hole: toggle actuator protrudes)

(						,			-,	5		
Thread Size <sup>1</sup>		Max Boot Height ("A")		Max Plunger Height		Dimension "B"		Max Plunger Diameter ("C")		APM Cat. No.	SEEL	Fig.
0120	mm in.		nm in. mm i		mm	in.	mm	in.			ய்	
M10 X 1	15.47	0.62	8.4	0.33	16.3	0.64	8.1	0.32	Black	C1221/21	٠	D
M11 X 1	15.47	0.62	11.9	0.469	18.3	0.72	10.72	0.422	Clear	C1221/27	٠	D
M12 X 1	18.64	0.47	11.9	0.469	15.9	0.625	10.72	0.422	Black	NC3030H-M12-1	٠	С

Common switch mounting threads shown; for other threads, use either a threaded bushing adaptor or enquire for other sizes. <sup>2</sup> "Clear" allows viewing of breaker amp rating and trip state; please enquire for other available colors.

#### Seal the shaft and mounting hole of standard rotary switches/potentiometers that use a threaded stem and nut mounting.

Thread	Shaft Si	ze² ("A")	Heigh	t ("B")	Flat	("C")	Color <sup>3</sup>	APM Cat. No.	SEEL
Size <sup>1</sup>	mm	in.	mm	in.	. mm in.		Colors	APM Cal. NO.	E-SI
M7 X 0.75	5.0	0.2	5.5	0.2	12.7	0.500	Gray	1332/39-2	•
M9 X 0.75	6.35	0.250	5.56	0.219	12.7	0.500	Gray	C1332/41	•
M10 X 1	6.0	0.236	5.9	0.236	12.7	0.500	Gray	1332/45	•

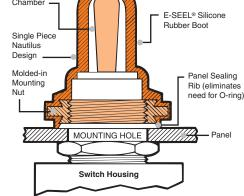
Common switch mounting threads shown; for other threads, use either a threaded bushing adaptor or enquire for other sizes. <sup>2</sup> Switch/potentiometer shaft must have a smooth, round cross-section where it meets the sealing edge of the shaft seal device. <sup>3</sup> Please enquire for other available colors

IP66/IP68/NEMA 6P Enclosure Protection

www.apmhexseal.com



#### 800.498.9034



Additional metric sizes available (consult factory)

Flat

("C")

in.

0.313

0.625

mm

7.9

15.9

Color

Black

Black

Figure B

APM Cat. No

1132/17-M5-5

1132/33-M12-1

Figures C & D

Figure E

E-SEEL

•

•

Figure A

## **Sealing Boots for Pushbutton-Actuated Switches**

HEXSEAL® and E-SEEL® pushbutton boots are molded from a high tear-strength silicone rubber bonded to a built-in mounting nut (other materials available for specific environments). Each encloses the base of the protruding switch bushing and forms a watertight and dust-tight seal against the front panel surface.

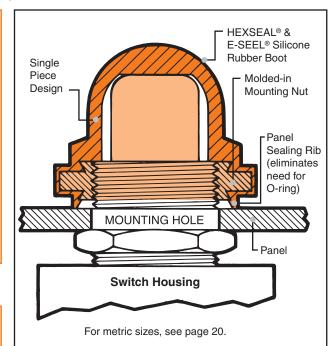
#### SPECIFICATIONS

Cl	EXSEALS: Silicone rubber conforms to A-A-59588, ass 3B, Grade 50 unless otherwise specified. SEELS: Silicone rubber polymer type ASTM D1418
	EXSEALS: Brass, nickel-plated SEELS: Brass, black-oxide
	EXSEALS: -94°F to +400°F (-70°C to +204°C) SEELS: -80°F to +400°F (-62°C to +204°C)
	EMA/UL/ULC Types 1, 2, 3, 3S, 3R, 4, 4X, 6P, 12, 13; C IP66/IP68
Pressure RangeEx	ceeds 15 psi internal and 1500 psi external
Operational Life10	0,000 actuations (minimum)
Shelf LifeEx	cess of 25 years
	It spray, sunlight, ozone, weather, fungus, and most ids and lubricating oils
Military Specs*Mo	ost HEXSEALS meet MIL-DTL-5423. (See listing on page 6)
Agency RecognitionUL	& ULC Recognized Component to UL Std. 50
InstallationPl	ease see installation instructions on page 19

\*APM's policy is to manufacture our HEXSEAL® sealing boots as defined by the requirements of MIL-Spec MIL-DTL-5423 which we regard as the standard for the switch, circuit breaker and potentiometer industry. These requirements were formulated based on our original patent.

#### **HOW TO ORDER**

Specify APM boot part number and, if necessary, the appropriate bushing adaptor part number (please see page 19).



Military

FICUDE

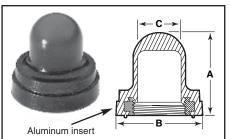


FIGURE 9	
Aluminum insert	

	- 1
FIGURE 9	
←C→	
	Г
$\rightarrow$ $B \rightarrow$	_
Aluminum insert	

	FIGURE 10
B	

	Size	Hei	ght			F
	0120	inch	mm	inch	mm	inch
4	8-40 NS-2B	.118	3.00	.226	5.70	.250
	8-40 NS-2B	188	4 76	207	7 54	250

FIGURE 8 Full Pushbutton Boots - IP66/68 Rated

Max. Plunger

Α

в

	Size	He	ight			F	lat	١.	D.	Part	Part Number	Color*	HEXSE	SEEI
		inch	mm	inch	mm	inch	mm	inch	mm	Number	Part Number		포	ы
E	8-40 NS-2B	.118	3.00	.226	5.70	.250	6.35	.125	3.18	—	1231/17	Gray	•	
	8-40 NS-2B	.188	4.76	.297	7.54	.250	6.35	.120	3.18	SCL6303A-03	N5045	Gray	•	
Е	<sup>1</sup> /4-32NS-2B	.203	5.16	.313	7.94	.375	9.53	.188	4.76	M5423/10-01	N5040G	Gray	•	
	<sup>1</sup> /4-32NS-2B	.453	11.51	.531	13.49	.375	9.53	.125	3.18	—	1231/32	Gray	•	
E	<sup>1</sup> /4-40NS-2B	.141	3.57	.313	7.94	.375	9.53	.188	4.76	M5423/10-03	N5040	Gray	•	
	<sup>1</sup> /4-40NS-2B	.203	5.16	.313	7.94	.375	9.53	.188	4.76	M5423/10-02	N5040R	Gray	•	
Г	<sup>1</sup> /4-40NS-2B	.344	11.51	.531	13.49	.375	9.53	.125	3.18	_	1231/31	Gray	•	
	5/16-32UNEF-2B	.212	5.41	.359	9.13	.437	11.11	.156	3.97	—	1231/27	Gray	•	
Γ	<sup>3</sup> /8-27NS-2B	.545	13.80	.653	16.60	.500	12.70	.300	7.60	—	1231/8	Gray	•	
Г	<sup>3</sup> /8-32NEF-2B	.545	13.80	.653	16.60	.500	12.70	.300	7.60	—	1231/35	Clear	•	
E	7/16-28UNEF-2B	.438	11.11	.719	18.26	.625	15.88	.422	10.72	—	NC3030 7/16-28	Clear	•	
	<sup>7</sup> /16-32UN-2B	.438	11.11	.719	18.26	.625	15.88	.422	10.72	—	NC3030 7/16-32	Gray	•	
Г	<sup>15</sup> /32-32NS-2B	.281	7.14	.547	13.89	.625	15.88	.422	10.72	M5423/07-01	N3030	Gray	•	
	<sup>15</sup> /32-32NS-2B	.281	7.14	.547	13.89	.625	15.88	.422	10.72	M5423/07-11	N3030-2513	Clear	•	
Γ	<sup>15</sup> /32-32NS-2B	.438	11.11	.719	18.26	.625	15.88	.422	10.72	M5423/07-02	NC3030	Gray	•	
	<sup>15</sup> /32-32NS-2B	.438	11.11	.719	18.26	.625	15.88	.422	10.72	M5423/07-12	NC3030-2513	Clear	•	
Γ	<sup>1</sup> /2-32NS-2B	.281	7.14	.547	13.89	.625	15.88	.422	10.72	M5423/07-03	NH3030	Gray	•	
	<sup>1</sup> /2-32NS-2B	.188	4.76	.547	13.89	.625	15.88	.422	10.72	M5423/07-05	NH3030S	Gray	•	
E	<sup>1</sup> /2-32NS-2B	.469	11.91	.734	18.65	.625	15.88	.422	10.72	_	NC3030H	Gray	•	
E	5/8-24NEF-2B	.281	7.14	.609	15.48	.750	19.05	.515	13.10	M5423/07-04	N3040	Gray	•	
Γ	<sup>15</sup> /32-32NS-2B	.281	7.14	.547	13.89	.625	15.88	.422	10.72	_	C1231/41	Black		•
	<sup>15</sup> /32-32NS-2B	.438	11.11	.719	18.26	.625	15.88	.422	10.72	—	C1231/42	Black		•

С

Thread Size		Max. Plunger Height		Height			B C O.D. I.D.		Military Part	APM Boot Part Number	Color*	HEXSEAL	SEEL
3126	inch	mm	inch	mm	inch	mm	inch	mm	Number	Fait Number		뽀	ш
<sup>3</sup> /8-27NS-2B	.330	8.38	.609	15.48	.641	16.27	.320	8.11	_	1221/12	Gray	•	
<sup>15</sup> /32-32NS-2B	.400	10.14	.719	18.26	.766	19.45	.375	9.53	_	1221/15	Gray	•	
<sup>3</sup> /8-24NF-2B	.330	8.38	.609	15.48	.641	16.27	.320	8.11	_	C1221/22	Clear		•
<sup>3</sup> /8-27NS-2B	.330	8.38	.609	15.48	.641	16.27	.320	8.11	_	C1221/21	Black		•
<sup>3</sup> /8-27NS-2B	.330	8.38	.609	15.48	.641	16.27	.320	8.11	_	C1221/21 4	Clear		•
<sup>3</sup> /8-32NEF-2B	.330	8.38	.609	15.48	.641	16.27	.320	8.11	—	C1221/23	Clear		•
Mounting nut materia	al: Alumir	num								ID66/69 Dotos			10

#### IP66/68 Rated Figure 10 Max. Plunger Α R С Military APM Boot HEXSEA Height Flat I.D. Part Color Part Number inch mm inch mm inch mm inch mm Number .797 20.24 .625 15.88 NC3030FL 7/16-28 7/16-28UNEF-2B .313 7.94 .344 8.73 Gray NC3030FL 7/16-32 <sup>7</sup>/16-32UN-2B .313 7.94 .797 20.24 .625 15.88 .344 8.73 Gray . <sup>15/32-32NS-2B</sup> .313 7.94 .797 20.24 .625 15.88 .344 8.73 NC3030FL Gray •

Metric Boots On Page 14

\*Other colors available. Please consult factory

DIMENSIONS FOR REFERENCE ONLY. Current dimensional drawings can be viewed on our website and CAD drawings can also be downloaded.

Thread

Size



IP66/68 Rated Figure 9

Figure 8

L R

#### www.apmhexseal.com



#### Metric Boots On Page 14

# В

#### FIGURE 11 Panel-Mounted Full Pushbutton Boots - IP66/68 Rated

Figure 11

Outside Thread	Bus	nger- hing ight		A		B ).D.	C Inside Thread	Military Part	APM Boot Part Number	Color*	EXSEAL	SEEL
	inch	mm	inch	mm	inch	mm		Number			Ξ	ш
<sup>5</sup> /8-27NS-2A	.438	11.12	.844	21.44	.875	22.23	<sup>1</sup> /2-32NS-2B	M5423/06-01†	3070	Gray	•	
5/8-24NEF-2A	.438	11.12	.844	21.44	.875	22.23	<sup>1</sup> /2-32NS-2B	M5423/06-03	3073	Gray	•	
<sup>5</sup> /8-27NS-2A	.688	17.47	.844	21.44	.875	22.23	<sup>1</sup> /2-32NS-2B	M5423/06-02†	3075	Gray	•	
<sup>5</sup> /8-24NEF-2A	.688	17.47	.844	21.44	.875	22.23	<sup>1</sup> /2-32NS-2B	M5423/06-04	3077	Gray	•	
*Other colors availab	le. Pleas	e consu	It factor	v. †Inacti	ve for r	new desi	ans.					

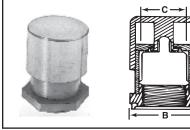
#### FIGURE 12 Half-Pushbutton Boots (Pushbutton Actuator Protrudes) – IP66/68 Rated Figure 12

Thread Size		A ight		B lat	( Thr	C roat	Military Part	APM Boot Part Number	Color*	HEXSEAL	SEEL
0120	inch	mm	inch	mm	inch	mm	Number	i art Number		Ξ	й
<sup>7</sup> /16-28NS-2B	.547	13.89	.625	15.88	.250	6.35	—	N3030B 7/16-28	Clear	•	
<sup>7</sup> /16-32UN-2B	.547	13.89	.625	15.88	.250	6.35	_	N3030B 7/16-32	Clear	•	
<sup>15</sup> /32-32NS-2B	.547	13.89	.625	15.88	.250	6.35	_	N3030B	Clear	•	
<sup>1</sup> /2-32NS-2B	.547	13.89	.625	15.88	.250	6.35	—	NH3030B	Clear	•	
tOther and an arrest line										_	-

\*Other colors available. Please consult factory

#### FIGURE 13 Armored Pushbutton Boots - IP66/68 Rated

Figure 13



B	_

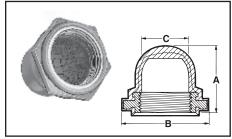
R

Thread Size		nger ight		A B Flat				-	Military Part	APM Boot Part Number	Color	<b>IEXSEAL</b>	E-SEEL
0120	inch	mm	inch	mm	inch	mm	inch	mm	Number	i art itaniber		뽀	ш
<sup>15</sup> /32-32NS-2B	.438	11.11	.984	25.00	.750	19.05	.422	10.72	—	1238/1 SS	††	•	
<sup>15</sup> /32-32NS-2B	.438	11.11	.984	25.00	.750	19.05	.422	10.72	—	1238/5* SS	††	•	
*P/N 1238/5 features				or button.					1.1				



#### FIGURE 14 EMI/RFI Shielded Full Pushbutton Boots - IP66/68 Rated

Figure 14

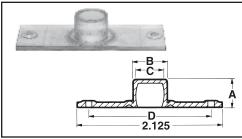


Thread	Plunger Height		Plunger A Height			B lat		C D.	Military	APM Boot		HEXSEAL	EL
Size	inch	mm	inch	mm	inch	mm	inch	mm	Part Number	Part Number	Color*	НЕХ	E-SEEL
<sup>15</sup> /32-32NS-2B	.281	7.14	.547	13.89	.625	15.88	.422	10.72	M5423/07-06	N3030RFI	Gray	•	Γ
<sup>15</sup> /32-32NS-2B	.438	11.11	.719	18.26	.625	15.88	.422	10.72	M5423/07-07	NC3030RFI	Gray	•	Γ
<sup>1</sup> /2-32NS-2B	.281	7.14	.547	13.89	.625	15.88	.422	10.72	M5423/07-08	NH3030RFI	Gray	•	Γ
<sup>1</sup> /2-32NS-2B	.188	4.76	.547	13.89	.625	15.88	.422	10.72	M5423/07-10	NH3030SRFI	Gray	•	Γ
5/8-24NEF-2B	.281	7.14	.609	15.48	.750	19.05	.516	13.10	M5423/07-09	N3040RFI	Gray	•	Г
<sup>1</sup> /2-32NS-2B	.469	11.91	.734	18.65	.625	15.88	.422	10.72	—	NC3030HRFI	Gray	•	
Dther colors available. Please consult factory.													

All standard EMI/RFI boots feature a molded knitted Monel shield. EMI/RFI shielded pushbutton boots have an operational life of 15,000 actuations (minimum)

## **Back-of-Panel Mounted Pushbutton Boots**

A Height



#### FIGURE 15 Full Pushbutton Boots

He	A ight		3 .D.	c	;		D ole itions	Wi	dth	Military Part Number			HEXSEAL	E-SEEL
inch	mm	inch	mm	inch	mm	inch	mm	inch	mm	Number			Ξ	й
.906	23.02	.531	13.49	.453	11.51	1.813	46.04	.750	19.05	—	3050	Clear	•	
.399	10.13	.438	11.11	.359	9.13	1.813	46.04	.750	19.05	—	3051	Clear	•	

Part numbers in this group conform to A-A-59588 Gr. 50.

#### FIGURE 16 Half Pushbutton Boots (Pushbutton Actuator Protrudes)

С

Throat

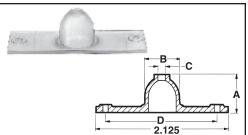
inch mm inch mm inch mm inch mm

Figure 16

HEXSEAL

E-SEEL

Figure 15



DIMENSIONS FOR REFERENCE ONLY.

.578 14.68 .531 13.49 .156

Current dimensional drawings can be viewed on our website and CAD drawings can also be downloaded.



Color

Clear ٠

3.97 1.813 46.04

D

Hole

Locations

16

в

0.D.

Part numbers in this group conform to A-A-59588 Gr. 50.

Width

inch mm

.750 19.05 Military

Part

Number

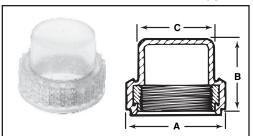
APM Boot

Part Number

3050B

## **Indicator & Illuminated Pushbutton Switch Seals**

HEXSEAL<sup>®</sup> indicator and lighted pushbutton switch boots are molded from RUBRGLAS<sup>™</sup>, APM's proprietary transparent silicone rubber formulation, bonded to a threaded metal insert. Each encloses the base of the protruding indicator or lighted pushbutton switch bushing and forms a watertight and dust-tight seal against the front panel surface.



#### FIGURE 17 RUBRGLAS® Seals – IP66/68 Rated

Figure 17

≻I		Thread Size	A Wic	-	E Hei		C Boot	C.D.	Fits Indicator Light #	Military Part	APM Boot Part Number	Color	HEXSEAL
	1	0120	inch	mm	inch	mm	inch	mm	Light #	Number	i art Number		포
D' ↓		<sup>11</sup> /16-32NS-2B	1.000	25.40	.750	19.04	.712	18.08	MS-25041	—	4082	Clear	•
X		<sup>11</sup> /16-32NS-2B	1.000	25.40	1.000	25.40	.712	18.08	_	—	4086	Clear	•
		<sup>13</sup> /16-32NS-2B	1.125	28.58	.812	20.64	.843	21.43	—	_	4080	Clear	•
l B		7/8-32NS-2B	1.125	28.58	.812	20.64	.858	21.79	—	—	4085	Clear	•
50 I I		.850-24NS-2B	1.125	28.58	.812	20.64	.838	21.28	—	_	4088	Clear	•
		RUBRGLAS <sup>TM</sup> seals have an operational life of 30,000 actuations (minimum), and a pressure rating of 15 psi internal/external. Note: See page 20 for example of custom designed seals for lighted pushbutton switches. DIMENSIONS FOR REFERENCE ONLY.									switches.		;



## Colorizing Incandescent Lamp Filters Available

APM HEXSEAL also offers a broad range of silicone colorizing filters for miniature incandescent lamps. These easy-to-install filters turn a white/clear lamp into a colored indicator. Ask for SiliKrome<sup>®</sup> catalog SK100.

## **Handset Switch Boots**

Ideal for wireless communications applications, HEXSEAL<sup>®</sup> handset switch boots are engineered to rugged specifications, withstanding a minimum of half a million actuations.



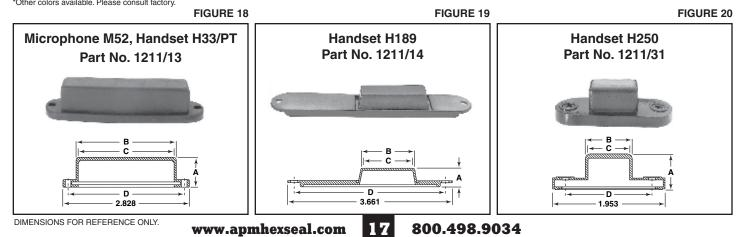
#### **SPECIFICATIONS**

Material: Boot: Silicone rubber. Conforms to A-A-59588 Gr. 50 Temperature Range: -94°F to +400°F (-70°C to +204°C) Shelf Life: Excess of 25 years. Operational Life: 500,000 actuations, minimum. Resistant to: Salt spray, weather, sunlight, ozone and most acids Military Specifications\*: Most Hexseal products meet MIL-DTL-5423. For listing, see page 6.

\*APM's policy is to manufacture our HEXSEAL® sealing boots as defined by the requirements of MIL-Spec MIL-DTL-5423 which we regard as the standard for the switch, circuit breaker and potentiometer industry. These requirements were formulated based on our original patent.



FIGURES 18, 19 & 20 DESCRIPTION	A		В		с		D Hole Locations		Width		Military Part Number	APM Part Number	Color*	EXSEAL
	inch	mm	inch	mm	inch	mm	inch	mm	inch	mm		Number		Ξ
Microphone M52, Handset H33/PT	.652	16.5	2.248	57.1	2.148	54.5	2.594	66.0	.612	15.5	M5423/15-01	1211/13	Gray	•
Handset H189	.406	10.4	1.300	33.0	1.250	31.7	3.380	85.9	.700	11.3	M5423/15-02	1211/14	Black	•
Handset H250	.576	14.6	.808	20.5	.718	18.2	1.500	38.0	.687	17.5	M5423/15-03	1211/31	Black	•
Other colors available. Please consult factory														



## **Rotary Shaft Seals for Switches & Potentiometers**

HEXSEAL® and E-SEEL® rotary shaft seals are molded from a high tear-strength silicone rubber (other materials available for specific environments) bonded to a built-in mounting nut. Each seal surrounds the rotary shaft and forms a watertight and dust-tight seal against the shaft and front panel surface.

## SPECIFICATIONS

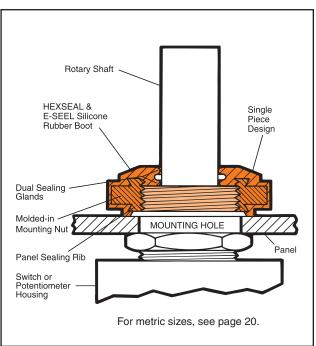
Material	HEXSEALS: Silicone rubber conforms to A-A-59588,
(	Class 3B, Gr. 60 unless otherwise specified.
E	E-SEELS: Silicone rubber polymer type ASTM D1418
Mounting Nut	HEXSEALS: Brass, nickel-plated
Ŭ E	E-SEELS: Brass, black-oxide
Temperature Range	HEXSEALS: -94°F to +400°F (-70°C to +204°C)
E	E-SEELS: -80°F to +400°F (-62°C to +204°C)
Enclosure Protection	NEMA/UL/ULC Types 1, 2, 3, 3S, 3R, 4, 4X, 6P, 12, 13;
I	EC IP66/IP68
Pressure Range	Exceeds 15 psi internal and 1500 psi external
Operational Life	100,000 actuations (minimum)
Shelf Life	Excess of 25 years
Resistant to	Salt spray, sunlight, ozone, weather, fungus, and most
á	acids and lubricating oils
Military Specs*	Most HEXSEALS meet MIL-DTL-5423. (See listing on page 6)
Agency Recognitionl	JL & ULC Recognized Component to UL Std. 50
Installation	Please see installation instructions on page 19

\*APM's policy is to manufacture our HEXSEAL® sealing boots as defined by the requirements of MIL-Spec MIL-DTL-5423 which we regard as the standard for the switch, circuit breaker and potentiometer industry. These requirements were formulated based on our original patent.

#### **HOW TO ORDER**

È

Specify APM boot part number and, if necessary, the appropriate bushing adaptor part number (please see page 19).

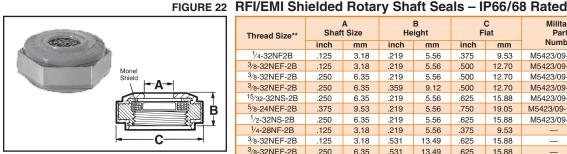


#### Rotary Shaft Seals – IP66/68 Rated FIGURE 21

#### С Military в APM Boot HEXSEA E-SEEL Thread Size\*\* Shaft Size Height Flat Part Color Part Number inch mm inch mm inch mm Number 1/4-28NF2B 125 3.18 .219 5 56 .375 9.53 N9042 x <sup>1</sup>/8 Gray • 1/4-32NEF-2B 3.18 125 .219 5.56 .375 9.53 M5423/09-03 N9040 x <sup>1</sup>/8 Gray • 3/8-32NFF-2B 125 3 18 219 5 56 500 12 70 M5423/09-01 N9030 x <sup>1</sup>/8 Gray • 3/8-32NEF-2B 188 4.78 .219 5.56 .500 12.70 N9030 x <sup>3</sup>/16 Gray • 3/8-32NEF-2B .250 6.35 .219 5.56 .500 12.70 M5423/09-02 N9030 x <sup>1</sup>/4 Gray . Gray 3/8-32NEF-2B .250 6.35 .359 9.12 .500 12.70 N9033 x 1/4 ٠ <sup>15</sup>/32-32NS-2B .250 6.35 .219 5.56 .625 15.88 M5423/09-04 N9060 x <sup>1</sup>/4 Gray • <sup>1</sup>/2-32NS-2B .250 5.56 .625 15.88 M5423/09-06 N9063 x <sup>1</sup>/4 ٠ 6.35 .219 Gray 5/8-24NEF-2B .375 9 53 .219 5 56 750 19.05 M5423/09-05 N9065 x <sup>3</sup>/8 Gray • <sup>5</sup>/8-24NEF-2B N9065 x <sup>1</sup>/2 500 12.70 .219 5.56 .750 19.05 Gray • <sup>3</sup>/8-32NEF-2B .250 6.35 .219 5.56 .500 12.70 C1332/40 Black •

\*Other colors available. Please consult factory. \*\*Metric thread sizes available; consult factory.

#### Figure 22



Thread Size**		A t Size		B eight		C lat	Military Part	APM Boot Part Number	Color*	HEXSEAL
	inch	mm	inch	mm	inch	mm	Number	Fait Nulliber		뽀
<sup>1</sup> /4-32NF2B	.125	3.18	.219	5.56	.375	9.53	M5423/09-09	N9040 x <sup>1</sup> /8 RFI	Gray	•
<sup>3</sup> /8-32NEF-2B	.125	3.18	.219	5.56	.500	12.70	M5423/09-07	N9030 x <sup>1</sup> /8 RFI	Gray	•
<sup>3</sup> /8-32NEF-2B	.250	6.35	.219	5.56	.500	12.70	M5423/09-08	N9030 x <sup>1</sup> /4 RFI	Gray	•
<sup>3</sup> /8-32NEF-2B	.250	6.35	.359	9.12	.500	12.70	M5423/09-14	N9033 x <sup>1</sup> /4 RFI	Gray	•
<sup>15</sup> /32-32NS-2B	.250	6.35	.219	5.56	.625	15.88	M5423/09-10	N9060 x <sup>1</sup> /4 RFI	Gray	•
5/8-24NEF-2B	.375	9.53	.219	5.56	.750	19.05	M5423/09-11†	N9065 x <sup>3</sup> /8 RFI	Gray	•
<sup>1</sup> /2-32NS-2B	.250	6.35	.219	5.56	.625	15.88	M5423/09-12	N9063 x <sup>1</sup> /4 RFI	Gray	•
<sup>1</sup> /4-28NF-2B	.125	3.18	.219	5.56	.375	9.53	—	N9042 x <sup>1</sup> /8 RFI	Gray	•
<sup>3</sup> /8-32NEF-2B	.125	3.18	.531	13.49	.625	15.88	_	NLK9030 x <sup>1</sup> /8 RFI	Gray	•
<sup>3</sup> /8-32NEF-2B	.250	6.35	.531	13.49	.625	15.88	_	NLK9030 x <sup>1</sup> /4 RFI	Gray	•

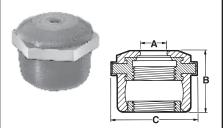
All Standard RFI/EMI boots feature knitted Monel wire shields.

#### FIGURE 23 Locking Rotary Shaft Seals – IP66/68 Rated

Figure 23 в С Lock Nut Military APM Boot HEXSEAL Shaft Size Height Flat O.D. Part E-SEEL Thread Size Part Number Number inch mm inch mm inch mm inch mm Color\* <sup>1</sup>/4-32NS-2B .500 12.70 .344 8.74 NLK9040 x <sup>1</sup>/8 .125 3.18 .500 12.70 Gray ٠ <sup>3</sup>/8-32NS-2B NLK9030 x <sup>1</sup>/8 .125 .531 13.49 .625 15.88 .469 3.18 11.91 Grav • <sup>3</sup>/8-32NS-2B NLK9030 x .250 6.35 .531 13.49 .625 15.88 .469 11.91 1/4 Gray

\*Other colors available. Please consult factory





DIMENSIONS FOR REFERENCE ONLY.

Current dimensional drawings can be viewed on our website and CAD drawings can also be downloaded.



#### 800.498.9034

Figure 21

## **Sealed Switch Panel Mounting Hole Bushing Seal**

#### Protect Against & Prevent Seepage/Leakage Through Switch Panel Cutout

These reusable self-sealing washers are designed for use with popular sealed switches and circuit breakers. While such sealed switches are designed to tolerate hostile environments (such as salt spray, wash-downs, lubricating fluids, weather, dust and other contaminants) that may compromise reliable switch operation, *they typically do not seal the panel cutout in which they are mounted*. Hence, these same contaminants may "leak past" the bushing through the panel cutout causing equipment/system failures.

Designed to prevent such leakage, each is fabricated from a stainless steel washer with a bonded high-tear strength silicone rubber sealing ring. The soft resilient ring conforms to the panel surface to seal out harmful contaminants.

#### **SPECIFICATIONS**

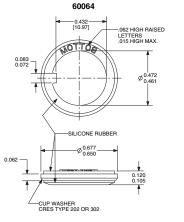
Material	.Stainless steel with bonded silicone rubber conforms to A-A-59588 GR. 50 (both sides P/N 60064, 60065; one side only P/N 60225)
Temperature Range	94°F to +400°F (-70°C to +204°C)
Mounting	Either Front or Behind Panel
Shelf Life	In excess of 25 years
Resistant to	Salt spray, sunlight, ozone, weather, fungus, most acids and lubricating oils
Agency Recognition.	.UL-Recognized Component to UL Std. 50, Types 1, 2, 3(R)(S), 4(X), 6, 12 & 13. UL Recognition also includes compliance with Canadian National Standards.

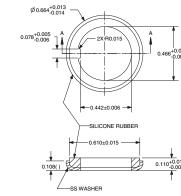
**HOW TO ORDER** 

Specify selected APM boot part number shown in chart below.

	APM Part Number	Compatible Switch Bushing	wasner	Washer Thickness	Color	Conforms to*
	*60064 *60225	15/32-32	<u>0.677"</u> 0.660"	<u>0.120"</u> 0.105"	Gray	Meets MIL-B-5423/16-01, MS25196, UL & ULC Recognized
NEV	y 60065	3/8" DIA	0.572"	0.120"	Gray	

\*APM's policy is to manufacture our HEXSEAL sealing boots as defined by the requirements of MIL-Spec B-5423 which we regard as the standard for the switch, circuit breaker and potentiometer industry. These requirements were formulated based on our original patent.





60225





- Meets IEC IP66/68 enclosure protection.
- UL Recognized for Type 4X & Type 6 enclosure protection.
- Seals the panel cutout in which the circuit breaker is mounted, protecting behind-panel components from dirt/moisture. No O-ring required.
- Reusable in the event the switch or circuit breaker fails and replacement is needed.
- Easy to install without the need for special tools, sealing compounds, sealing tapes, et al.
- Does not compromise switch or circuit breaker performance.
- \*Meets stringent Military, UL and Canadian National Standards regarding environmental requirements for electrical enclosures.

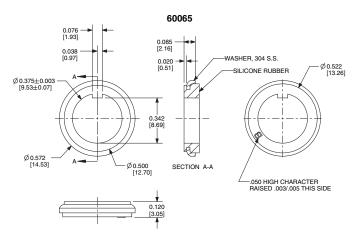




Visit our website for dimensional drawings.



**Note:** Where the possibility of ice build-up or other contaminants can accumulate in the toggle breaker external actuating mechanism, we recommend using a full silicone sealing boot which will protect the actuator mechanism and keep it operating smoothly, and its perimeter seal will protect the mounting hole from potential seepage.



44 Honeck Street, Englewood NJ 07631 Tel: (201) 569-5700 • Toll Free: (800) 498-9034 Fax: (201) 569-4106 www.apmhexseal.com • Email: info@apmhexseal.com

W

19

## **Rocker Switch Boots**

E-SEEL<sup>®</sup> (Rock-R-Seel<sup>™</sup>) rocker switch boots are molded from RUBRGLAS<sup>™</sup> — APM's proprietary high tear-strength, transparent silicone rubber. These durable and flexible boots seal out dust, dirt, and moisture … without compromising switch operability, position status viewing or legend visibility. Each is designed to fully enclose the switch bezel, while our unique molded-in "panel sealing rib" forms a watertight and dust-tight seal against the front panel surface.

#### **SPECIFICATIONS**

Material: APM RUBRGLAS<sup>™</sup> (transparent silicone rubber), polymer type, ASTM D1418
 Temperature Range: -80°F to +400°F (-62°C to +204°C)
 Operational Life: 50,000 actuations (minimum)
 Resistant to: Salt spray, sunlight, ozone, weather, fungus, and most acids and lubricating oils
 Agency Recognition: Rock-R-Seels<sup>™</sup> are UL-Recognized Components for US & Canada to UL Std. 50, types 1, 2, 3R, 5, 12, 12K, 13
 Shelf Life: Excess of 25 years

#### **HOW TO ORDER**

Specify APM boot part number.

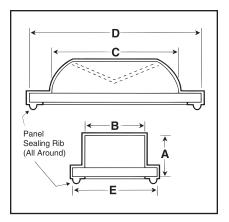
#### **IP54 Rated**

						Dime	nsions	;				Compatible with
Photo #	E-SEEL Part #		4	в		(	с		D		:	These Rocker Switch Manufacturers
		in.	mm	in.	mm	in.	mm	in.	mm	in.	mm	(Partial List)
1	C1111/7	.359	9.13	.609	15.48	.937	23.81	1.703	43.26	.900	22.87	Consult Factory
2	C1113/62	.297	7.54	.797	20.24	.687	17.46	1.093	27.78	.968	24.61	Eaton/Arrow Hart - 2600 Series
3	C1113/63	.297	7.54	.406	10.32	.687	17.46	1.093	27.78	.515	13.10	Eaton/Arrow Hart - 2600 Series
4	C1113/66	.228	5.79	.348	8.84	.531	13.46	.750	19.05	.531	13.49	Carlingswitch #621
5	C1113/70	.297	7.54	.437	11.11	.875	22.23	1.218	30.96	.640	16.27	Carlingswitch RSC Series
6	C1113/71 C1113/80	.413 .560	10.49 14.22	.687 .750	17.46 19.05	1.046 1.375	26.59 34.92	1.327 1.750	36.51 44.45	.703 .900	17.86 22.86	Carlingswitch M Series Sensata R11 Eaton/Heinemann LC-1 Potter W-33 Carling LTI6
7	C1113/75	.413	10.49	.687	17.46	1.046	26.59	1.437	36.51	1.390	35.32	Carlingswitch M Series Sensata R21 Eaton/Heinemann LC-2
Not Shown	C1213/53 C1213/60	.312 .350	9.14 10.16	.700 1.000	19.81 21.08	.700 .820	19.81 21.08	1.120 1.120	29.21 29.21	.800 .800	23.11 23.11	Oslo S Series Oslo S Series

#### PHOTOS 1-7

5

6



#### DIMENSIONS FOR REFERENCE ONLY.

Current dimensional drawings can be viewed on our website and CAD drawings can also be downloaded.





Example: Carling Technologies M Series Rocker Actuator Switch with C1113/71 E-SEEL

www.apmhexseal.com



## **Economy Switch Seals**

## **SNAPSEELS**<sup>®</sup>

SNAPSEELS® combine economy with performance for more moderate temperature conditions and lower-demand commercial-grade applications. Each consists of a molded neoprene boot which snaps over a specially designed shouldered mounting nut. These inexpensive boots are an ideal way to protect switches and potentiometers against dust, dirt, grease and moderate amounts of moisture.

## **Pushbutton Boots**

Part No. 1211/10 Pushbutton Height from panel: Up to 9/16" Pushbutton Diameter: Up to 1/4" Bushing Diameter: 15/32" maximum Part No. 1211/5 Pushbutton Height from panel: Up to 9/16" Pushbutton Diameter: Up to 1/4" Bushing Diameter: 3/8" maximum Part No. 1211/32 Pushbutton Height from panel: Up to 19/64" Pushbutton Diameter: Up to 1/8"

## Toggle Switch Boots

Part No. 1111/4 Bat Handle Height from panel: 7/8" Bat Handle Diameter: Up to 1/4" Bushing Diameter: 15/32" maximum Part No. 1111/9 Subminiature Toggle Boot Bat Handle Heights from panel: Up to 9/16" Bat Handle Diameter: Up to 1/8" Bushing Diameter: 1/4" maximum

## **Rotary Shaft Boots**

Part No. 1312/7 Shaft Diameter: 1/4" nominal Bushing Diameter: 3/8" maximum Part No. 1312/8 Shaft Diameter: 1/8" nominal Bushing Diameter: 1/4" maximum



P/N 1211/5

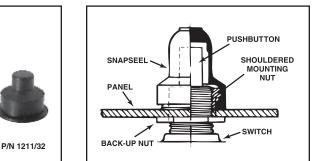
P/N 1211/10

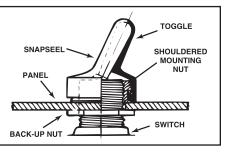
#### **SPECIFICATIONS**

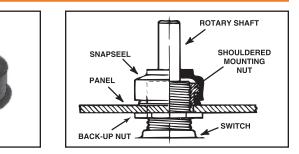
Material: Boot: Neoprene. Color: Black (other materials and colors available on special order.) Temperature Range: -65°F to +300°F (-53°C to +148°C) Shelf Life: 2 years. Mounting Nut: Aluminum (see table below) Installation: A. Mount the switch using SNAPSEEL shouldered mounting nut. B. Press SNAPSEEL over switch actuator and snap over nut.

#### HOW TO ORDER

Select boot to fit switch type and dimensions. Choose shouldered mounting nut to mate with selected boot. **SEE TABLE BELOW FOR SHOULDERED MOUNTING NUT OPTION.** For example: When ordering a pushbutton boot PN 1211/10, also order its companion shouldered mounting nut P/N 2120/122/1.



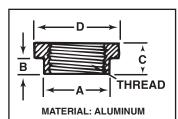




#### SNAPSEEL<sup>™</sup> Shouldered Mounting Nut Selection Chart

TO INSURE PROPER DESIGN FUNCTION, SNAPSEEL MUST BE USED WITH APM SHOULDER TYPE NUT (SEE CHART FOR SIZES). METRIC THREAD AVAILABLE ON REQUEST.





P/N 1312/7

APM Part No.	Bushing	For use with	Dimensions						
(Shouldered Nut)	Thread Size*	SNAPSEEL P/N	Α	В	С	D			
2120/122/1	<sup>15</sup> /32-32	1211/10, 1111/4	17 <sub>/32</sub> "	<sup>3</sup> /32"	<sup>11</sup> /64"	<sup>5</sup> ⁄8"			
2120/122/2	<sup>3</sup> ⁄8-27	1211/5, 1312/7	<sup>13</sup> /32"	<sup>3</sup> ⁄32"	<sup>11</sup> ⁄64"	1/2"			
2120/122/3	<sup>3</sup> ⁄8-32	1211/5, 1312/7	<sup>13</sup> /32"	<sup>3</sup> /32"	<sup>11</sup> /64"	1/2"			
2120/122/5 2120/122/6 2120/122/7 2120/122/9 2120/122/10	<sup>1</sup> /4-40 M6 x .75 10-48 <sup>1</sup> /4-32 12-24	1211/32 1111/9 1312/8	<sup>9</sup> ⁄32"	<sup>3</sup> ⁄64"	<sup>3</sup> /32"	<sup>5</sup> ⁄16"			

\*Other thread sizes available. Please consult factory.

P/N 1312/8

Part No. 121 032 Pushbutton Height from panel: Up to 19/64" Pushbutton Diameter: Up to 1/8" Bushing Diameter: 1/4" maximum



## TOGGLE SWITCH SEALING BOOTS WITH INTEGRAL IQ<sup>™</sup> MOUNTING NUT



## THE IQ CONCENTRO-NUT™ MOUNTS OVER THE SWITCH'S FRONT PANEL MOUNTING-NUT

- Ideal protection against unforgiving environmental hazards prolongs switch reliability
- Ideal for speedy retrofitting of booted and non-booted switches
- Ideal for easy original equipment assembling
- Ideal for meeting aesthetic requirements that call for smooth exterior surface around mounting nut
- Ideal color solutions for matching boot color to exact panel color, or for defining specific control function on request. Standard color choices are gray and black.
- Patent No. 7,964,812 ... made in the USA



The APM HEXSEAL IQ Switch Sealing Boot is designed for applications where it is preferable to retain the original switch's front-panel mounting nut. This version is made possible by the incorporation of a newly designed bonded concentric mounting nut that features an internal cavity configuration allowing the integral CONCENTRO-NUT to sit on and wrap itself around the existing original switch front panel nut. This enables the two nuts to work in concert when tightened. The IQ Switch Sealing Boot mounting design permits an easy and speedy retrofit, or new OEM installation. The use of the IQ Sealing Boot prevents any switch distur-

SPECIFICATIONS

Pressure Range: Exceeds 15 psi internal and 1,500 psi external

**Resistant To:** Salt spray, sunlight, ozone, weather, ice, sand, dirt, fungus, most acids, solvents and lubricating oils

Installation: Mounts over existing toggle switch actuator. Tighten

Sheath Material: Silicone rubber conforms to A-A-59588,

Mounting Nut (CONCENTRO-NUT) Material: Aluminum

Temperature Range: -94°F to +400°F (-70°C to +204°C)

**Operational Life:** 50,000 actuations (minimum)

Agency Recognition: UL Qualification pending

Enclosure Protection: IEC 60529 IP 66/68 Rating

Class 3B, Grade 60 (unless otherwise specified)

bance; for example, the undesirable rotation of the switch body and possible stress on its connections.

No special tools or O-Rings, washers or adhesives are required. The IQ Switch Sealing Boot design also features a patented flange sealing-rib that fully contacts the front-panel surface, creating a vacuum seal that protects the mounting hole from gas or liquid seepage contamination. In addition to standard black or gray, any color can be specified to match any panel or to define a control function.

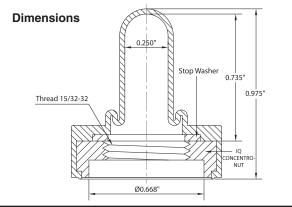
Stop Nut Material: Brass

Shelf Life: Excess of 25 years

approximately three turns.





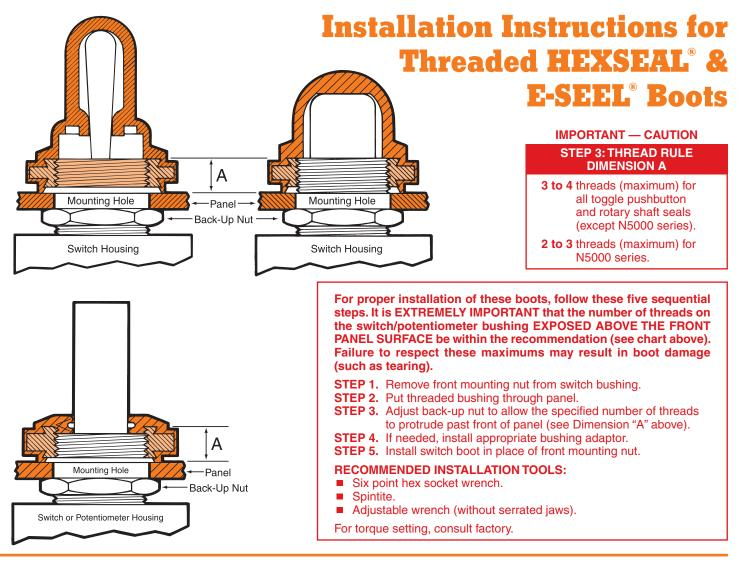


#### HOW TO ORDER Specify APM Boot part number. Example: IQ-1030-(add color code letter here) G=Gray, B=Black Note: For special colors add PMS or other color specification. Consult factory.



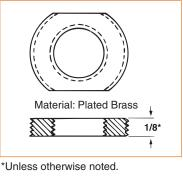
44 Honeck Street • Englewood NJ 07631 • (201) 569-5700 • Sales Toll Free (800) 498-9034 • Fax (201) 569-4106 Web: www.apmhexseal.com • E-mail: info@apmhexseal.com





## **Threaded Bushing Adaptors**

Inside (Bushing) Thread Size (Class 2B)	Outside (Boot) Thread Size (Class 2A)	APM Part Number
3/8-32	15/32-32	2500/1/5*
15/32-32	11/16-32	2500/1/7
1/2-32	11/16-32	2500/1/10
15/32-32	13/16-32	2500/1/8
1/2-24	13/16-32	2500/1/9
5/8-24	13/16-32	2500/1/11
5/8-24	7/8-32	2500/1/12
3/4-32	7/8-32	2500/1/13*
3/4-20	7/8-32	2500/1/14*




\*5/32 thick. Additional sizes, including metric, available. Consult factory.

## Learn more about our other standard and custom products ... Ask for these catalogs:




Circuit Breaker Boots Catalog CB



Custom Elastomeric Seals Catalog CM



Incandescent Lamp Colorizing Filters Catalog SK



Self-Sealing Fasteners Catalog SF

www.apmhexseal.com





## When Just Fastening Isn't Enough®

## SELF-SEALING FASTENERS WITH **OPTIONAL SELF-LOCKING**



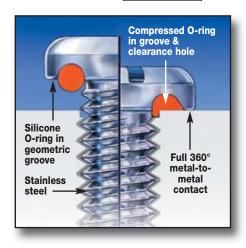




Sealing under pressure/ vacuum to 20,000 psig

• STANDARD PAN HEAD — Type R Phillips Recessed

• METRIC PAN HEAD — Type RM Phillips Recessed



## SEELSKREW<sup>®</sup> High-pressure, self-sealing panel screws

- STANDARD PAN HEAD Type S Slotted • OVERSIZED PAN HEAD — Type SL Oversized
- METRIC PAN HEAD Type S/SM Slotted
- 6-LOBE PAN HEAD Tamper resistant
- Sizes: #2 to 1/4 (Metric sizes available)

- SEELBOLTS<sup>®</sup> High-pressure, self-sealing bolts • METRIC M6 to M12
  - OPTIONAL THREADLOCKING
- Sizes: 1/4" to 1/2" (Metric sizes available)

## SEELNUTS<sup>®</sup>/JAM-NUTS<sup>®</sup>

- **High-pressure, self-sealing locking nuts**
- METRIC M3 to M30

• TYPE SB & AN

• TYPE ST HEXAGON HEAD

• OPTIONAL THREADLOCKING

Sizes: 6-32 to 5/8-18 (Metric sizes available)

## SEELRIVETS<sup>®</sup> High-pressure, self-sealing rivets

- TYPE SRU
- TYPE SRC

Sizes: 1/8" to 3/8" (Metric sizes available)

## **SEELOC<sup>®</sup> WASHERS**

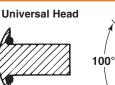
### Vibration-resistant, self-sealing washers

- Pressure Range Exceeds 100psi Internal/External
- Temperature Range -100°F to +500°F (-73°C to +260°C)

Sizes: #6 to 1/2; O.D. 1/2" to 1 1/2" (Metric sizes available)

## apmhexseal.com

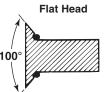


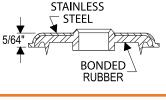


SEELNUT

**Mounting Methods** 

SEELNUT





Toll Free: 800.498.9034 Printed in USA APM 2015-5.0

- FLAT HEAD Type SFR Phillips Recessed OPTIONAL THREADLOCKING • METRIC M2 to M6